

GLOBAL MARKETS RESEARCH

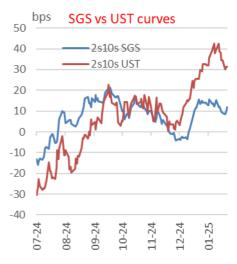
Interest Rates Focus

23 January 2025

2Y SGS auction preview; SGD-USD rates spreads

- 2Y SGS auction. The size of the upcoming 2Y SGS (MD) (SIGB 3.5% 1 March 2027) reopening auction on 27 January has been announced at SGD2.7bn, with MAS intending to take SGD300mn. We expect the auction to be well received. First, the offer amount is at the low end of expected range; the sizes of the two 2Y SGS auctions in 2024 were SGD3.0bn and 2.9bn as a reference. Second, the SGS curve is relatively flat across the 2s10s segment compared to the UST curve (although the UST curve itself is steep for a reason). Third, while 2Y bond/swap spread (OIS minus SGS yield) at -17bps was not particularly low compared to some of the recent levels, it was around 6-month median level and was a tad lower than longer-tenor BSS. Fourth, the broader bond investment environment has stabilised somewhat over recent days in hope for an incremental approach in terms of US tariff policy despite uncertainty remains high. On balance, a cut-off which is 17-23bps above OIS may be seen as comfortable.
- 2025 gross supply. For the full year, we have put our preliminary expectation of gross SGS supply at SGD26-27bn which corresponds to outstanding SGS growth of 3.5-4.0%. The supply outlook is supportive of SGS as usual, as MAS can calibrate the issuance sizes of each bond depending on prevailing market demand and market liquidity.
- T-bills and MAS bills auctions. The latest 4W, 12W and 36W MAS bills cut-offs came in at 3.10%, 3.07% and 2.89% respectively, at the auctions on 21 January. Spreads between cut-offs and implied SGD rates stayed at around the 18-22bps range for the 4W and 12W tenors, after having narrowed from the wider levels seen in December. The corresponding 36W spread widened somewhat from a very narrow level at its first auction on 7 January. 1Y T-bills cut off at 2.95% today, with the spread over the 12M implied SGD rate at around 23bps which was wider than the level at the last 1Y T-bills auction on 17 October. Bid/cover ratio was lower at 1.87x versus 2.83x prior. On bills side, the 1Y tenor is probably seen as long and today's demand may reflect preference for 6M T-bills. Bill yield spreads over implied rates in the range of 15-25bps appear to be the acceptable levels for now.
- Asset swap. Asset swap pick-up into SGS has improved from recent lows, alongside the movements in bond/swap spreads while SGD basis have been relatively stable. Asset swap pick-up was last at around SOFR+17bps (before bid/offer spreads) at 2Y

Frances Cheung, CFA
FX and Rates Strategy
FrancesCheung@ocbc.com



Source: Bloomberg, OCBC Research



Source: Bloomberg, OCBC Research



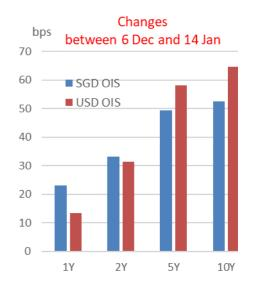
GLOBAL MARKETS RESEARCH

Interest Rates Focus

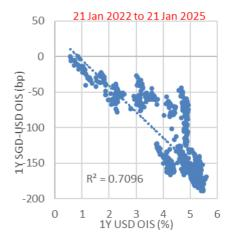
23 January 2025

SGS, around SOFR+43bps at 10Y SGS and around SOFR+66bps at 20Y SGS. Pick-up remains wider at the longer end as the SGS basis curve has stayed inverted although the SGD OIS is now mildly upward sloping.

SGD-USD rates spreads and MAS expectation. In the broad upward move in rates between early December and mid-January, the passthrough from USD rates onto SGD rates was relatively high with the 1Y and 2Y SGD OIS even having mildly underperformed USD OIS. Although this added to our SGD rates underperformance view, the mechanic through which it was achieved was not what we had looked for. Immediate focus is MAS policy decision on Friday. Our base-case is a slight reduction in the S\$NEER policy slope (but still with a mild appreciation stance). Impact on SGD rates from a change in S\$NEER policy is mainly through the FX swap dynamics, especially if there is a change in the slope. A slope reduction per se may exert a mild upward pressure on the forward points and hence some upward pressure on short-end SGD interest rates. Granted, the actual movements in SGD rates depend on how spot versus forward outright reacts upon and following policy announcement, and on USD rates performance around that time. In the scenario where spot reaction is timid and USD rates are relatively stable, then there is room for a slope reduction to translate into mildly higher short-end SGD rates. This, combined with our lower USD rate view, underlines our mediumterm view for short-end SGD-USD OIS spreads to become less negative.



Source: Bloomberg, OCBC Research



Source: Bloomberg, OCBC Research



GLOBAL MARKETS RESEARCH

Interest Rates Focus

23 January 2025

Macro Research

Selena Ling

Head of Research & Strategy lingssselena@ocbc.com

Herbert Wong

Hong Kong & Taiwan Economist herberthtwong@ocbc.com

Jonathan Ng

ASEAN Economist jonathanng4@ocbc.com

FX/Rates Strategy

Frances Cheung, CFA
Head of FX & Rates Strategy
francescheung@ocbc.com

Credit Research

Andrew Wong Head of Credit Research wongvkam@ocbc.com

Chin Meng Tee, CFA Credit Research Analyst mengteechin@ocbc.com Tommy Xie Dongming

Head of Asia Macro Research xied@ocbc.com

Lavanya Venkateswaran

Senior ASEAN Economist lavanyavenkateswaran@ocbc.com

Ong Shu Yi ESG Analyst

shuyiong1@ocbc.com

Christopher Wong

FX Strategist christopherwong@ocbc.com

Ezien Hoo, CFA

Credit Research Analyst ezienhoo@ocbc.com Keung Ching (Cindy)

Hong Kong & Macau Economist cindyckeung@ocbc.com

Ahmad A Enver

ASEAN Economist

ahmad.enver@ocbc.com

Wong Hong Wei, CFA Credit Research Analyst wonghongwei@ocbc.com

This report is solely for information purposes and general circulation only and may not be published, circulated, reproduced or distributed in whole or in part to any other person without our prior written consent. This report should not be construed as an offer or solicitation for the subscription, purchase or sale of the securities/instruments mentioned herein or to participate in any particular trading or investment strategy. Any forecast on the economy, stock market, bond market and economic trends of the markets provided is not necessarily indicative of the future or likely performance of the securities/instruments. Whilst the information contained herein has been compiled from sources believed to be reliable and we have taken all reasonable care to ensure that the information contained in this report is not untrue or misleading at the time of publication, we cannot guarantee and we make no representation as to its accuracy or completeness, and you should not act on it without first independently verifying its contents. The securities/instruments mentioned in this report may not be suitable for investment by all investors. Any opinion or estimate contained in this report is subject to change without notice. We have not given any consideration to and we have not made any investigation of the investment objectives, financial situation or particular needs of the recipient or any class of persons, and accordingly, no warranty whatsoever is given and no liability whatsoever is accepted for any loss arising whether directly or indirectly as a result of the recipient or any class of persons acting on such information or opinion or estimate. This report may cover a wide range of topics and is not intended to be a comprehensive study or to provide any recommendation or advice on personal investing or financial planning. Accordingly, it should not be relied on or treated as a substitute for specific advice concerning individual situations. Please seek advice from a financial adviser regarding the suitability of any investment product taking into account your specific investment objectives, financial situation or particular needs before you make a commitment to purchase the investment product. In the event that you choose not to seek advice from a financial adviser, you should consider whether the investment product mentioned herein is suitable for you. Oversea-Chinese Banking Corporation Limited ("OCBC Bank"), Bank of Singapore Limited ("BOS"), OCBC Investment Research Private Limited ("OIR"), OCBC Securities Private Limited ("OSPL") and their respective related companies, their respective directors and/or employees (collectively "Related Persons") may or might have in the future, interests in the investment products or the issuers mentioned herein. Such interests include effecting transactions in such investment products, and providing broking, investment banking and other financial or securities related services to such issuers as well as other parties generally. OCBC Bank and its Related Persons may also be related to, and receive fees from, providers of such investment products. There may be conflicts of interest between OCBC Bank, BOS, OIR, OSPL or other members of the OCBC Group and any of the persons or entities mentioned in this report of which OCBC Bank and its analyst(s) are not aware due to OCBC Bank's Chinese Wall arrangement. This report is intended for your sole use and information. By accepting this report, you agree that you shall not share, communicate, distribute, deliver a copy of or otherwise disclose in any way all or any part of this report or any information contained herein (such report, part thereof and information, "Relevant Materials") to any person or entity (including, without limitation, any overseas office, affiliate, parent entity, subsidiary entity or related entity) (any such person or entity, a "Relevant Entity") in breach of any law, rule, regulation, guidance or similar. In particular, you agree not to share, communicate, distribute, deliver or otherwise disclose any Relevant Materials to any Relevant Entity that is subject to the Markets in Financial Instruments Directive (2014/65/EU) ("MiFID") and the EU's Markets in Financial Instruments Regulation (600/2014) ("MiFIR") (together referred to as "MiFID II"), or any part thereof, as implemented in any jurisdiction. No member of the OCBC Group shall be liable or responsible for the compliance by you or any Relevant Entity with any law, rule, regulation, guidance or similar (including, without limitation, MiFID II, as implemented in any jurisdiction).

The information provided herein may contain projections or other forward looking statements regarding future events or future performance of countries, assets, markets or companies. Actual events or results may differ materially. Past performance figures are not necessarily indicative of future or likely performance.

Privileged / confidential information may be contained in this report. If you are not the addressee indicated in the message enclosing the report (or responsible for delivery of the message to such person), you may not copy or deliver the message and/or report to anyone. Opinions, conclusions and other information in this document that do not relate to the official business of OCBC Bank, BOS, OIR, OSPL and their respective connected and associated corporations shall be understood as neither given nor endorsed.

Co.Reg.no.: 193200032W